

Ethernet Nodes SN100, SN102, SN103, SN104

- Microprocessor-based Ethernet nodes
- □ Designed for use with 300 and 500 series consoles with Networker[™] software installed
- ☐ For use with the ShowNet[™] data and network DMX patching software
- ☐ These powerful nodes allow you to connect all the peripheral devices in your facility using easily installed, low cost category 5 Ethernet data cables
- Support for over 18,000 DMX addresses



- ☐ Provide remote video (2), remote printing, remote fader input, remote handheld devices, Midi ports and 2 DMX In/Out connectors
- □ SN100 can be used as a portable unit or, with the mounting kit supplied, for wall mounting
- ☐ SN102 for 19in rack mounting
- Universal power supply
- ☐ Choice of Ethernet connection systems 10Base2 and 10BaseT
- ☐ Programmable via network, 3.5in disk drive or keyboard port
- □ Two SN100/102 units connected together may be used to distribute DMX over long distances using Ethernet independent of a console
- Printer, digitizer and remote fader inputs standard

SN103, SN104

- Provide remote DMX and handheld remote control over Ethernet for all consoles
- 10BaseT Ethernet connections
- ☐ SN103 is110/230V, SN104 is 48v DC powered

Mechanical Data

Construction Zinc coated steel box construction.

Flame proof ABS controls

Environmental data

 $\begin{array}{lll} \textbf{Operating Temp} & 32^{\circ} \text{ to } 104^{\circ}\text{F ambient (0° to } 40^{\circ}\text{C}) \\ \textbf{Storage Temp} & -40^{\circ} \text{ to } 158^{\circ}\text{F (-}40^{\circ} \text{ to } 70^{\circ}\text{C)} \\ \textbf{Humidity} & 5\% \text{ - 95\% non-condensing} \\ \end{array}$

Weights and dimensions

| | SN100 | SN102 | SN103 | SN104 |
|--------|---------------|----------------|---------------|---------------|
| Length | 13in (330mm) | 19in (483mm) | 8.4in (215mm) | 8.4in (215mm) |
| Depth | 6.5in (165mm) | 10.2in (260mm) | 4.7in (120mm) | 4.7in (120mm) |
| Height | 2.6in (65mm) | 3.5in (88mm) | 8.4in (215mm) | 8.4in (215mm) |
| Weight | 6.8lb (3.1kg) | 7.7lb (3.5kg) | 7.7lb (3.5kg) | 7.7lb (3.5kg) |











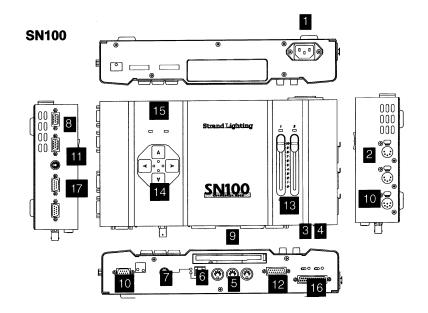
Strand Control Systems

SN100 & SN102

The ShowNet SN100 and SN102 are microprocessor based devices for providing access, at a remote location, to signals present at a 500 series console operating Networker™ software. They are multipurpose Ethernet nodes which offer connections for DMX signals, and up to two VGA monitors. SN100 may be permanently installed by wall-mounting using the bracket supplied, or simply connected temporarily to any Ethernet output where access to specific signals is needed. SN102 offers similar facilities but in a 19in rack mounted version. Operating software is supplied with Networker[™] application software and is installed via the floppy disk drive of the SN100 and SN102. SN100 features two local faders that can be remote submasters and 12 analog fader or switch inputs. A handheld or dimmer status reporting port is also standard.

SN103 & 104

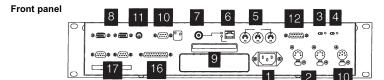
SN103 and SN104 are wall mounted network nodes allowing cost effective distribution of up to four DMX signals over Ethernet wiring. SN103/104 nodes feature 4 connectors. Each connector may be configured as a DMX input or output using ShowNet DMX patching software. The fourth connector on all nodes may be configured as a handheld remote port and a power supply for the handheld is included with each node. The SN103 has an internal mains power supply and the SN104 may be remotely powered by a low voltage power supply (by Strand Lighting).



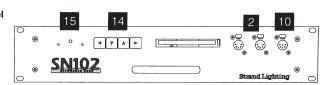
- 1. Mains input
- 2. DMX 512 in/out
- 3. Dimmer feedback termination switch
- 4. Remote control interface termination switch
- 5. MIDI In/Thru/Out
- 6. Ethernet 10BaseT
- 7. Ethernet 10Base2
- 8. Video out (2)

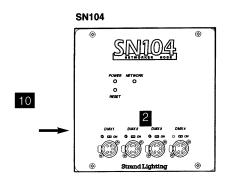
- 9. Floppy disk drive
- 10. Handheld remote
- 11. Keyboard port
- 12. Analog in
- 13. Programmable slider faders with LEDs (2)
- 14. VDU display scroll controls
- 15. Power and network OK indicator LEDs
- 16 Parallel printer port
- 17 Digitizer and mouse ports

SN102



Rear panel







Strand Control Systems

Typical Networker and ShowNet layout

Stage/studio floor

520i console partitioned to control a set of channels e.g. moving lights



Ethernet hub interconnects all devices in the Ethernet system. Optimises wiring layout and increases the number of available ports in remote locations



SN100 series nodes

provide DMX data to dimmer racks or any DMX fixture



SN104

Dimmer Racks

Discrete DMX source mapping with priority console assignments is standard with ShowNet.



Multiple connsoles

All Strand networks support multiple consoles and multiple facilities



SN102

Multi-function nodes providing access at remote locations to DMX and video signals distributed over ShowNet



Intelligent luminaires and colour scrollers add

flexibility and diversity to the lighting design. Consoles feature specialised commands and controls to speed up programming and playback of shows using these devices



510i show controller

provides full tracking backup for main console



File server provides show storage for all other consoles and PCs. Access rights per station



Stage Manager's station

monitors the video of any console or PC on the network



Dimmer racks



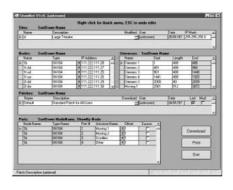
Main console

550i console partitioned to control channels for conventional fixtures during programming. Reconfigures to control all fixtures for playback





Strand Control Systems



This graphic illustrates how easy it is to route DMX using a simple point and click interface and is perhaps the most powerful part of ShowNet. Over 18,000 DMX addresses are supported on ShowNet networks.

Technical Specifications SN100/SN102

Supply voltage 100/240V 50/60Hz, autosensing

Processor Intel® 386 processor

Archive memory 3.5in floppy disk (DOS)

Connections DMX512 (512 dimmers per port, selectable)

In/Out, 5 pin female XLR (3)

Handheld remote, RS232/RS485, 6 pin female XLR (1)

Comms ports, RS232, 9 pin male D-type (1)

MIDI (In/Thru/Out) (3)

12 analog Inputs +10V, 15 pin D-type female (1)

Keyboard, mini-DIN (1)

VGA monitors, high density 15 pin female D-type (2)

Ethernet: 10Base2 thin wire, BNC 10BaseT twisted pair, RJ45

Power inlet: IEC320 (male)

Standards compliance EMC emissions to EN50081-1, EN55014; EMC immunity to

EN50082-1, IEC1000-2-2; Safety: EN60950, EN60439 Part 1 (Also part 12 BS5486); design & build: ISO9000, UL1950

Software SN100 operating and configuration software is supplied with

Networker™ application software.

Control capacity Up to 1024 DMX signals for dimmers, scrollers or DMX automated

lights. May be configured to 1024 out, 512 in & 512 out or 1024 in. DMX address ranges for each DMX line on the network are set up at the console. Handheld remote <u>panels</u> may be added to any SN103/4.

Technical specifications SN103/SN104

Supply voltage 48V DC (SN104), 100/240V 50/60Hz (SN103)

Connections 4 DMX In/Out 5 pin female XLR

Control capacity Up to 2048 DMX signals for dimmers, scrollers or DMX automated

lights. May be configured to 2048 out, 1024 in & 1024 out or 2048 in.

Handheld remote ports may be added to any SN103/4.

Ordering information

Cat No Description

65100 SN100 Ethernet Node, freestanding or wall mounted

65102 SN102 Ethernet Node, 19in rack mounted 65103 SN103 DMX Ethernet node, 110/230V 65104 SN104 DMX Ethernet Node, 48V DC

65105 Rack Mount SN103R

Strand Lighting Inc

6603 Darin Way, Cypress, CA 90630, USA Tel: +1 714 230 8200 Fax +1 714 230 8173 Strand Lighting (Canada) Inc/Eclairages Strand (Canada) Inc

2430 Lucknow Drive No 15 Mississauga Ontario L5S 1V3 Canada Tel: +1 905 677 7130 Fax: +1 905 677 6859



The Company reserves the right to make any variation in design or construction to the equipment described.

© Strand Lighting Ltd. 2002

Strand™, Strand Lighting™, Strand Quartzcolor™ are trademarks of Strand Lighting Limited and Strand Lighting Inc.